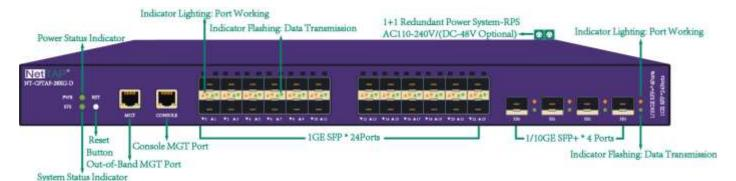
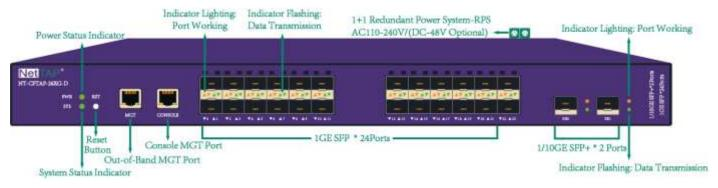
1- Overviews

- A full visual control of Data Acquisition device(0/2/4*10GE SFP+ plus 24*GE SFP ports)
- A full Data Scheduling Management device(duplex Rx/Tx processing)
- A full pre-processing and re-distribution device(bidirectional bandwidth 64Gbps)
- Supported collection & reception of link data from different network element locations
- Supported collection & reception of link data from different switch routing nodes
- Supported raw packet collected, identified, analyzed, statistically summarized and marked
- Supported to realize irrelevant upper packaging of Ethernet traffic forwarding, supported all kinds of Ethernet packaging protocols, and aslo 802.1q/q-in-q, IPX/SPX, MPLS, PPPO, ISL, GRE, PPTP etc. protocol packaging
- Supported raw packet output for monitoring equipment of BigData Analysis, Protocol Analysis, Signaling Analysis, Security Analysis, Risk Management and other required traffic.



NT-CFTAP-28XG-D(above)



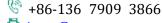
NT-CFTAP-26XG-D(above)

Your Network Traffic Visual Control One-stop Provider

Specifications subject to change without notice



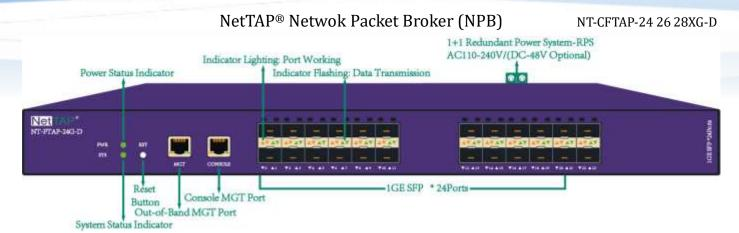
2F, G4 of TianFu Software Park, Chengdu, China



ierry@nettap.com.cn

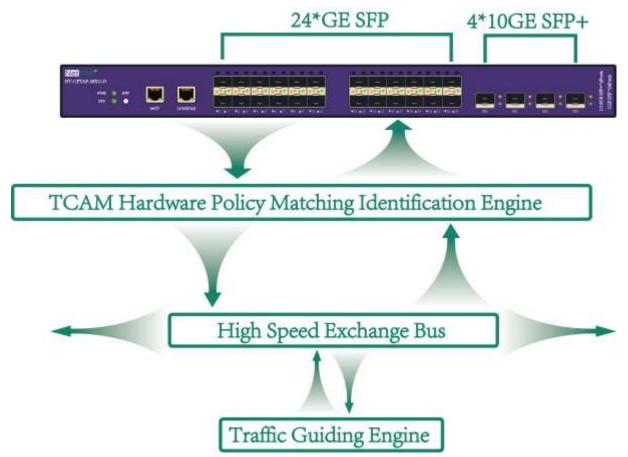






NT-FTAP-24G-D(above)

2- System Block Diagram



3- Operating Principle

Your Network Traffic Visual Control One-stop Provider

Specifications subject to change without notice

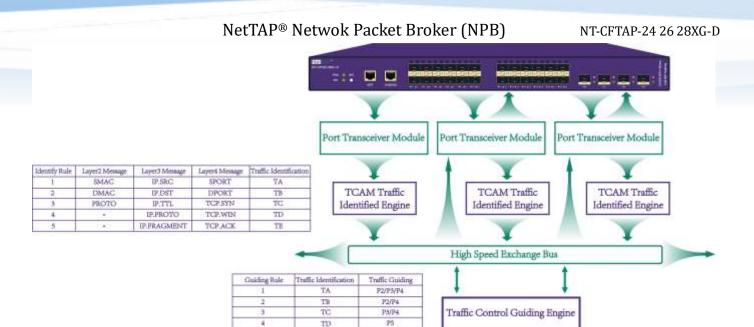
£ 2F, G4 of TianFu Software Park, Chengdu, China +86-136 7909 3866

💆 jerry@nettap.com.cn

www.nettap.com.cn



© 2020 NetTAP®. All rights reserved.



NONE

4- Intelligent Traffic Processing Abilities



ASIC Chip Plus TCAM CPU

64Gbps intelligent traffic processing capabilities



10GE Acquisition

10GE 0/2/4 ports, Max 4*10GE plus 24*GE ports Rx/Tx duplex processing, up to 64Gbps Traffic Data Transceiver at same time, for network Data Acquisition, simple Preprocessing



Data Replication

Packet replicated from 1 port to multiple N ports, or multiple N ports aggregated, then replicated to multiple M ports



Data Aggregation

Packet replicated from 1 port to multiple N ports, or multiple N ports aggregated, then replicated to multiple M ports

Your Network Traffic Visual Control One-stop Provider

Specifications subject to change without notice



2F, G4 of TianFu Software Park, Chengdu, China



ierry@nettap.com.cn



www.nettap.com.cn



© 2020 NetTAP®. All rights reserved.



Data Distribution

Classified the incoming metdata accurately and discarded or forwarded different data services to multiple interface outputs according to user's predefined rules.



Data Filtering

Supported L2-L7 packet filtering matching, such as SMAC, DMAC, SIP, DIP, Sport, Dport, TTL, SYN, ACK, FIN, Ethernet type field and value, IP protocol number, TOS, etc. also supported flexible combination of up to 2000 filtering rules.



Load Balance

Supported load balance Hash algorithm and session-based weight sharing algorithm according to L2-L7 layer characteristics to ensure that the port output traffic dynamic of load balancing



UDF Match

Supported the matching of any key field in the first 128 bytes of a packet. Customized the Offset Value and Key Field Length and Content, and determining the traffic output policy according to the user configuration



VLAN Tagged



VLAN Untagged

Supported the matching of any key field in the first 128 bytes of a packet. The user can customize the offset value and key field length and content, and determine the traffic output policy according to the user configuration.



VLAN Replaced

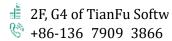


MAC Address Replacement

Supported the replacement of the destination MAC address in the original data packet, which can be implemented according to the user's configuration

3G/4G Mobile Protocol Recognition/Classification

Supported to identify mobile network elements such as (Gb, Gn, IuPS, S1-MME, S1-U, Your Network Traffic Visual Co X2-U, S3, S4, S5, S6a, S11, etc. interface). You can implement traffic output policies based on features such as GTPV1-C, GTPV1-U, GTPV2-C, SCTP, and S1-AP based on user configurations.



ierry@nettap.com.cn





Ports Healthy Detection

Supported real-time detection of the service process health of the back-end monitoring and analysis equipment connected to different output ports. When the service process fails, the faulty device is automatically removed. After the faulty device is recovered, the system automatically returns to the load balancing group to ensure the reliability of multi-port load balancing.



VLAN, MPLS Untagged

Supported the VLAN, MPLS header in the original data packet is stripped and output.



Tunneling Protocol Identify

Supported automatically identify various tunneling protocols such as GTP / GRE / PPTP / L2TP / PPPOE. According to the user configuration, the traffic output strategy can be implemented according to the inner or outer layer of the tunnel



Unified Control Platform

Supported NetTAP® Matrix-SDN Visual Control Platform Access



1+1 Redundant Power System(RPS)

Supported 1+1 Dual Redundant Power System

5- Typical Application Structures

5.1 GE to 10GE Data Aggregation Application 26/28XG-D only (as following)

Your Network Traffic Visual Control One-stop Provider

Specifications subject to change without notice



🏥 2F, G4 of TianFu Software Park, Chengdu, China

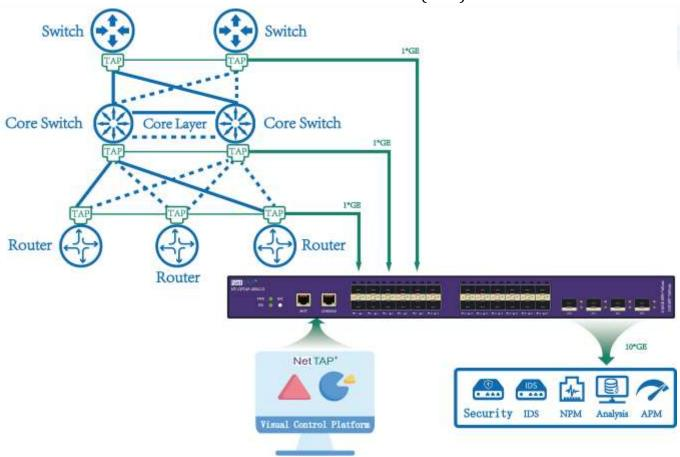


ierry@nettap.com.cn



www.nettap.com.cn



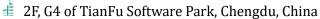


1/10GE Data Distribution Application 26/28XG-D only (as following)

Your Network Traffic Visual Control One-stop Provider

Specifications subject to change without notice





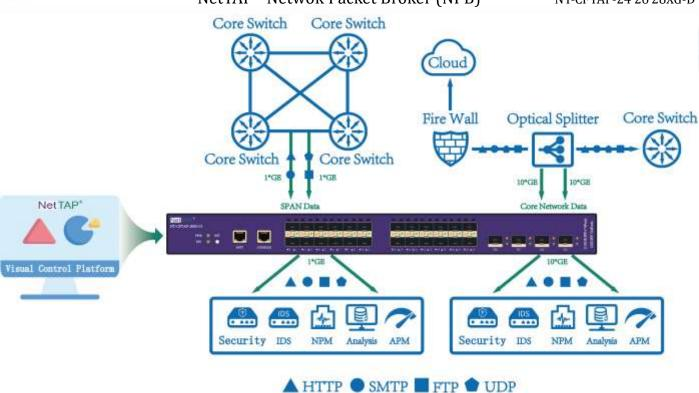




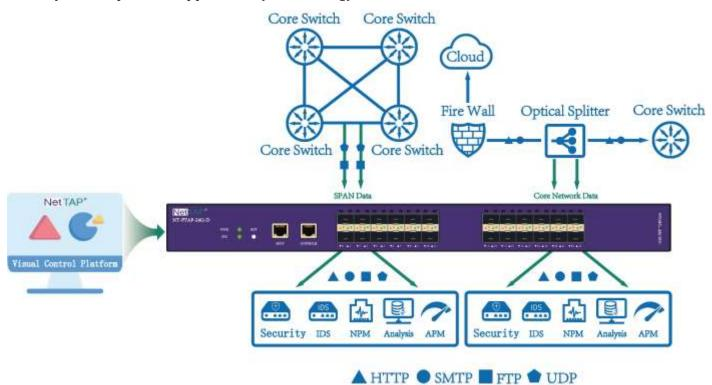


NetTAP® Netwok Packet Broker (NPB)

NT-CFTAP-24 26 28XG-D



Hybrid Acquisition Application (as following) 5.3



Customazition Traffic Monitoring Application(as following)

Your Network Traffic Visual Control One-stop Provider

Specifications subject to change without notice

2F, G4 of TianFu Software Park, Chengdu, China

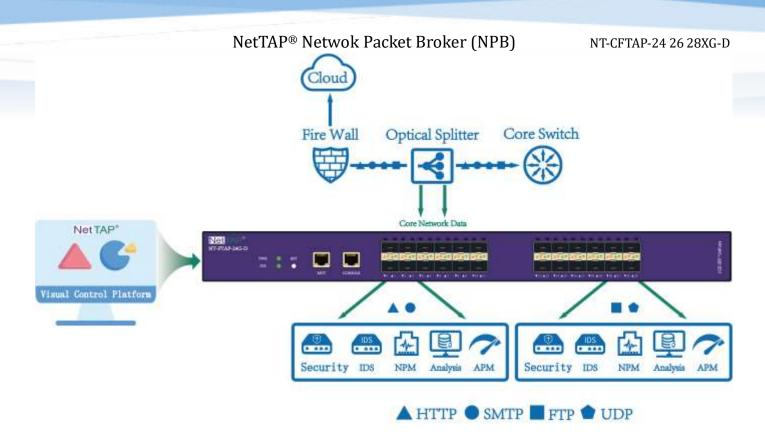
\(\sigma\) +86-136 7909 3866

www.nettap.com.cn

ierry@nettap.com.cn



© 2020 NetTAP®. All rights reserved.



6- Specifications

NT-CFTAP-24 26 28XG-D NetTAP® NPB Functional Parameters			
Network Interface	GE ports	24*GE SFP slots	
	10GE ports	0/2/4*10GE SFP+ slots	
Deployment mode	SPAN monitoring input	support	
	In-line mode	support	
	Total QTYs interface	24/26/28	
	Traffic replication / aggregation / distribution	support	
	Link QTYs supporting Mirror replication / aggregation	1 -> N link traffic replication (N	
Functions	Distribution based on traffic identification	support	
	Distribution based on IP / protocol / port Five tuple traffic identification	support	

Your Network Traffic Visual Control One-stop Provider

Specifications subject to change without notice

2F, G4 of TianFu Software Park, Chengdu, China

www.nettap.com.cn



NetTAP® Netwok Packet Broke		r (NPB) NT-CFTAP-24 26 28XG-D
	Distribution strategy based on	
	protocol header the key labeled	support
	traffic identifies	
	Strategic distribution based on deep	aven out
	message content identification	support
	Support Ethernet encapsulation	
	independence	support
	CONSOLE Network Management	support
	IP/WEB Network Management	support
	SNMP V1/V2C Network	
	Management	support
	TELNET/SSH Network Management	support
	SYSLOG Protocol	support
		Password authentication based on
	User authentication function	user name
Electric(1+1 Redundant Power System-RPS)	Rated supply voltage	AC110-240V/DC-48V [Optional]
	Rated power frequency	AC-50HZ
	Rated input current	AC-3A / DC-10A
	Rated power function	150W(24XG: 100W)
Environment	Operating Temperature	0−50℃
	Storage Temperature	-20-70℃
	Operating Humidity	10%-95%, Non-condensing
User Configuration	Console Configuration	RS232 Interface, 9600,8,N,1
	Password authentication	support
Rack Height	Rack space (U)	1U 460mm*45mm*440mm

7- Order Information

24*GE SFP ports NT-FTAP-24G-D

24*GE SFP ports plus 2*10GE SFP+ ports NT-CFTAP-26XG-D 24*GE SFP ports plus 4*10GE SFP+ ports NT-CFTAP-28XG-D

Your Network Traffic Visual Control One-stop Provider

Specifications subject to change without notice



